

WORD SEARCH

LOOK FORWARD, BACKWARD, UP, DOWN, AND DIAGONALLY TO FIND ALL YOUR FAVOURITE SPIRIT CHARACTER NAMES LISTED BELOW.

AYGNAREMOOB **HFKPRUDENCE** GORCTWFUSJV NCOKUBELPNL OFAFDLST IADVENTUREA LESROHIFIMG LIATMUVST ANUJHMANEH SDNEIRFVFUP

WORD CONUNDRUMS

CAN YOU RE-ARRANGE THE LETTERS BELOW TO CREATE YOUR FAVOURITE SPIRIT CHARACTERS?

IT RIPS KUCLY _____ LAST LION _____ **DUVET NEAR** SHORE **MEAN** FINDER HIPS **CRUDE PEN** MANGO ROBE **FAVE LIST**



SEE THE MOVIE

ANSWERS

AYGNAREMOOB HEKPRUDENCE GORCTWFUSJV NCOKUBELPNL OFAFDISTIBL IADVENTUREA ANUJHMANEHB TCHICALINDA SDNEIRFVFUP

SPIRIT LUCKY STALLION **ADVENTURE** HORSE

MANE FRIENDSHIP PRUDENCE **BOOMERANG FESTIVAL**



Horses can sleep both lying down and standing up.

SPIRIT LUCKY **PRUDENCE** CHICA LINDA **ABIGAIL BOOMERANG** STALLION

ADVENTURE HORSE **FRIENDS** HOOF TAIL


Horses need a constant supply of fresh drinking water in both their stables and pastures. While traveling on long rides and during events, horses must be offered water regularly to guard against dehydration.















HORSE CARE

The key to good horse care is being able to identify health problems and treat them promptly. It is recommended that adult horses should have a complete veterinary examination at least once a year.

FRIENDSHIP BRACELETS

FOLLOW THE BELOW STEP-BY-STEP INSTRUCTIONS TO MAKE YOU, YOUR FAMILY AND FRIENDS FRIENDSHIP BRACELETS AND BE BEST FRIENDS FOREVER!

STEP 1



TO START YOU WILL NEED 4 PIECES OF EMBROIDERY FLOSS "THREAD" AND BEGIN BY TYING THEM IN A KNOT AT ONE END.

STEP 2



SPREAD THE 4 STRINGS APART AND PLACE THE COLOURED STRINGS IN THE ORDER YOU WISH FOR THEM TO BE FOR YOUR BRACELET.

STEP 3



TAKE THE FIRST STRING ON THE LEFT AND PLACE OVER THE SECOND STRING. YOU'RE THEN GOING TO TUCK THE FIRST STRING UNDER THE SECOND AND PULL IT BETWEEN THE GAP OF THE FIRST AND SECOND STRING.








STEP 6




FUN FACT 7 Horses gallop at around 44 kph (27 mph).



















FUN FACT 11

A male horse is called a stallion. A female horse is called a mare.

INGREDIENTS

5 1/2 teaspoons ground ginger

1 1/2 teaspoons ground cinnamon 1 teaspoon bicarbonate soda

175g light brown soft sugar

4 tablespoons golden syrup

MAKE & BAKE GINGERBREAD HORSES

FOLLOW THE STEP-BY-STEP INSTRUCTIONS BELOW TO MAKE YOUR OWN TASTY GINGERBREAD HORSES. HAVE FUN DECORATING THEM WITH ICING AND YOUR FAVOURITE SWEETS.

MAKES ABOUT 15-20 (DEPENDING ON CUTTER SIZE USED) PREPARATION TIME: 30 MINS · BAKING TIME 15 MINS



STEP 1

PRE-HEAT THE OVEN TO 180C/GAS 4.

PUT THE FLOUR. BUTTER. GINGER. CINNAMON AND BICARBONATE OF SODA IN A MIXING BOWL, MIX IT ALL TOGETHER WITH YOUR FINGERTIPS UNTIL CRUMBLY, NEXT ADD THE EGG. SUGAR AND SYRUP AND KEEP MIXING UNTIL IT'S A NICE FIRM PASTRY MIX.

STEP 3

PLACE YOUR CUT OUT GINGERBREAD HORSES ON A GREASED OR NON-STICK BAKING TRAY AND PLACE IN THE MIDDLE OF THE PRE-HEATED OVEN.

BAKE FOR ABOUT 15 MINUTES UNTIL GOLDEN BROWN, COOKING TIMES MAY VARY DEPENDING ON YOUR OVEN.

STEP 2

USING A ROLLING PIN, ROLL THE PASTRY SO IT'S ABOUT 5MM THICK.

MAKE SURE THE SURFACE AND **ROLLING PIN ARE WELL DUSTED** IN FLOUR TO AVOID IT STICKING.

USING EITHER A SHOP BOUGHT CUTTER OR THE ONE WE HAVE PROVIDED CUT-OUT YOUR **GINGERBREAD HORSES.**

STEP 4

ONCE YOUR GINGERBREAD HORSES ARE BAKED, CAREFULLY REMOVE FROM THE OVEN AND ALLOW TO COOL.

ONCE COOLED, HAVE FUN SPENDING TIME DECORATING YOUR HORSES WITH ICING AND YOUR FAVOURITE SWEETS.

HORSE TEMPLATE

YOU WILL NEED A HORSE SHAPED PASTRY CUTTER, OR YOU CAN CUT OUT AND USE THE GUIDE WE HAVE INCLUDED BELOW. YOU CAN USE THIS AS A TEMPLATE FOR CUTTING YOUR GINGERBREAD HORSES BY SIMPLY LAYING IT ON THE DOUGH AND CAREFULLY CUTTING AROUND THE EDGES.



